Overdose Fatality for Riverside County Residents January - November 2021/2022 Preliminary Data



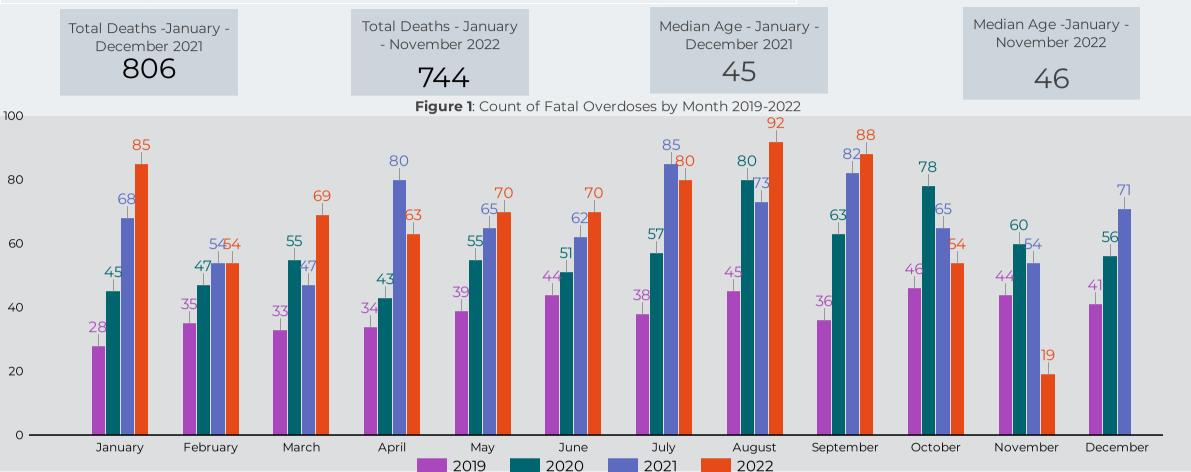
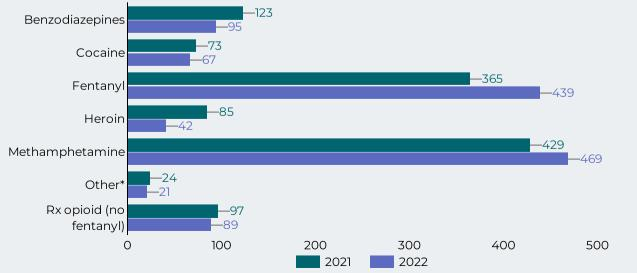


Figure 2: Count of Fatal Overdoses by Drug Class *



*The drug categories are not mutually exclusive with the exception of other (overdoses that did not involve any other drug category)

Table 1: Place of Injury 2022

Place of Injury	Count (Total)	Count (Excluding People Experiencing Homelessness)
OUTDOOR	120	47
RESIDENCE	139	124
HOTEL/MOTEL	35	28
VEHICLE	12	9
OTHER	25	16
UNKNOWN	413	358

Residence: Includes decedent residence, family, friends, or any type of residence.

Values are for decedents who reside in Riverside County, place of death could have occurred in or outside of county.

Overdose Fatality for Riverside County Residents January - November 2021/2022 Preliminary Data



Figure 4: Count of Fatal Overdoses by Race / Ethnicity Figure 3: Count of Fatal Overdoses by Age American Indian or Alaska Native <10 Asian and Pacifica Islander 10-14 Black or African 74 15-24 American 54 236 285 Hispanic/Latinx 25-44 277 298 Multiple Race 45-64 Native Hawaiian or 65-74 Other Pacific Islander 368 75+ White 50 100 150 200 250 300 350 0 250 50 100 300 350 400 150 200 2021 2022 2021 2022

Figure 5: Fatal Overdoses by Gender 2022

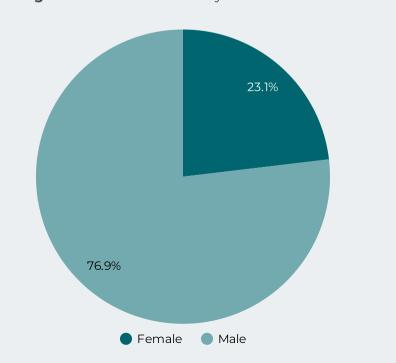
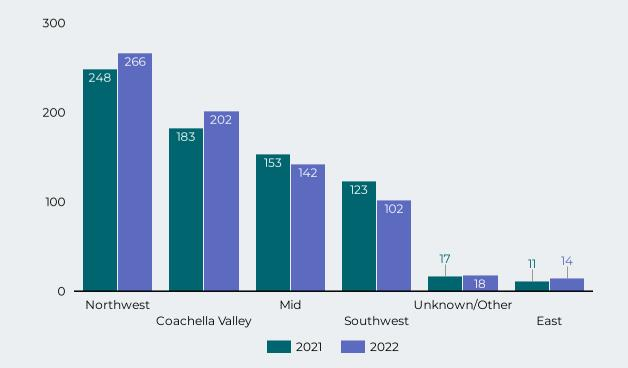


Figure 6: Overdose Deaths by Region



Overdose Fatality for Riverside County Residents January - November 2022 Preliminary Data



Figure 7: Count Overdose Deaths* among People Experiencing Homelessness by Year - January 2019-November 2022

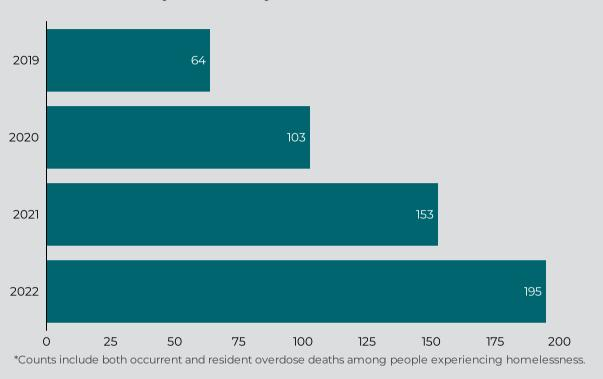


Figure 8: Overdose Deaths with Evidence of Injection Drug Use

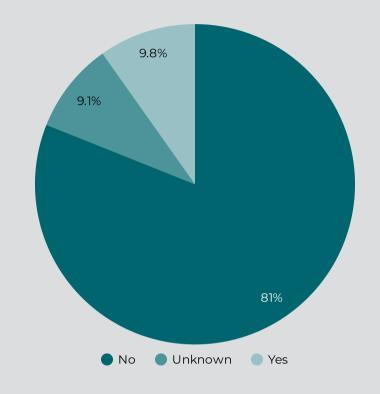


Figure 9: Type of Drugs * Involved in Fatal Overdoses by Region 200 150 100 50 Mid Coachella Valley East Northwest Southwest Unknown/Other Benzodiazepines Methamphetamine Rx Opoid (no fentanyl) Cocaine Fentanyl

^{*}The drug categories are not mutually exclusive.

^{**} A key for all the regions is found on the last page of the report.

Overdose Fatality for Riverside County Residents January - November 2022 Preliminary Data



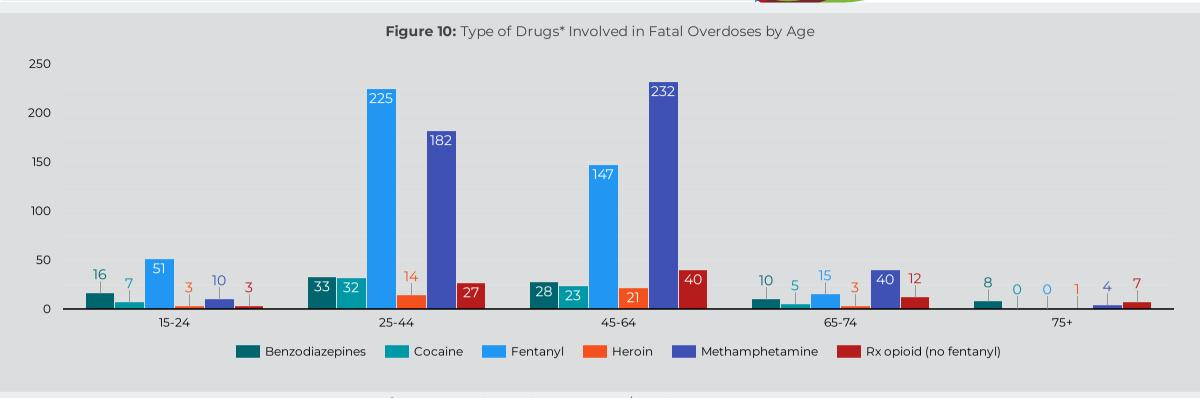
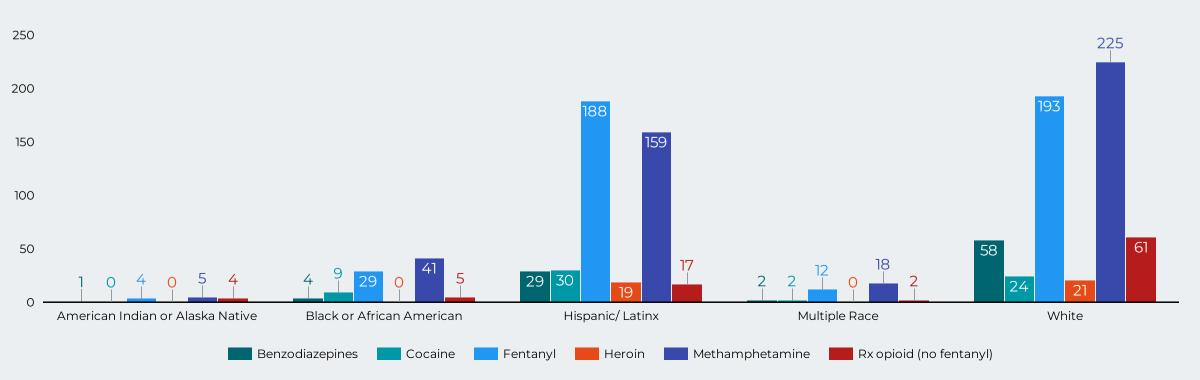


Figure 11: Fatal Overdoses by Race / Ethnicity and Drug Type *



Riverside County Residents Emergency Department Preliminary Data

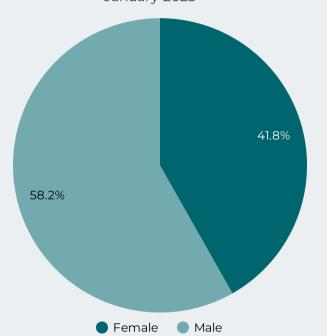


Drug Related ED Visits During the Year - January 2023 390

Opioid-Related ED Visits During the Year-January 2023

Figure 12: Drug-Related Emergency Department Visits (All Drugs) by Gender January 2023





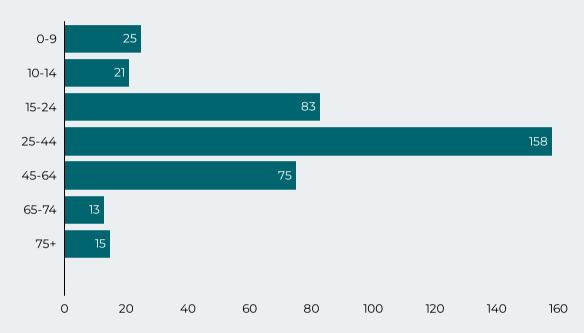
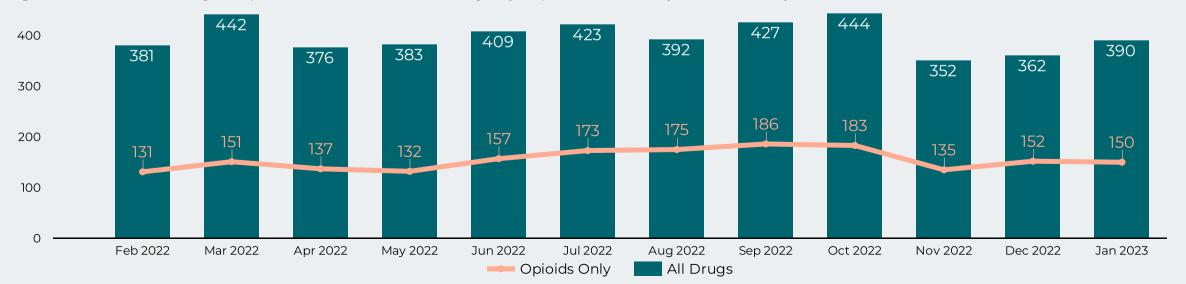


Figure 14: Count of All Drug VS Opioid-Related Visits To the Emergency Department February 1, 2022 - January 31, 2023



^{*}Counts of Fentanyl related-use are also included in opioids counts.

Riverside County Region Key



Coronita Northwest Eastvale Northwest El Cerrito Northwest El Sobrante Northwest Good Hope Northwest Home Gardens Northwest Jurupa Valley Northwest Lake Mathews Northwest Lakeview Northwest March ARB Northwest Moreno Valley Northwest Northwest
Eastvale Northwest El Cerrito Northwest El Sobrante Northwest Good Hope Northwest Home Gardens Northwest Jurupa Valley Northwest Lake Mathews Northwest Lakeview Northwest March ARB Northwest Mead Valley Northwest Moreno Valley Northwest Northwest Norco Northwest Nuevo Northwest Perris Northwest Riverside Northwest
El Cerrito Northwest El Sobrante Northwest Good Hope Northwest Home Gardens Northwest Jurupa Valley Northwest Lake Mathews Northwest Lakeview Northwest March ARB Northwest Mead Valley Northwest Moreno Valley Northwest
El Sobrante Northwest Good Hope Northwest Home Gardens Northwest Jurupa Valley Northwest Lake Mathews Northwest Lakeview Northwest March ARB Northwest Mead Valley Northwest Moreno Valley Northwest Norco Northwest Nuevo Northwest Riverside Northwest
Good Hope Northwest Home Gardens Northwest Jurupa Valley Northwest Lake Mathews Northwest Lakeview Northwest March ARB Northwest Mead Valley Northwest Moreno Valley Northwest Norco Northwest Nuevo Northwest Riverside Northwest
Home Gardens Northwest Jurupa Valley Northwest Lake Mathews Northwest Lakeview Northwest March ARB Northwest Mead Valley Northwest Moreno Valley Northwest Norco Northwest Nuevo Northwest Perris Northwest Riverside Northwest
Jurupa Valley Lake Mathews Northwest Lakeview Northwest March ARB Northwest Mead Valley Northwest Moreno Valley Northwest Norco Northwest Nuevo Northwest Perris Northwest Northwest Northwest Northwest Northwest Northwest
Lake Mathews Northwest Lakeview Northwest March ARB Northwest Mead Valley Northwest Moreno Valley Northwest Norco Northwest Nuevo Northwest Perris Northwest Riverside Northwest
Lakeview Northwest March ARB Northwest Mead Valley Northwest Moreno Valley Northwest Norco Northwest Nuevo Northwest Perris Northwest Riverside Northwest
March ARB Northwest Mead Valley Northwest Moreno Valley Northwest Norco Northwest Nuevo Northwest Perris Northwest Riverside Northwest
Mead Valley Moreno Valley Northwest Norco Northwest Nuevo Northwest Perris Northwest Riverside Northwest
Moreno Valley Norco Northwest Nuevo Northwest Perris Northwest Riverside Northwest
Norco Northwest Nuevo Northwest Perris Northwest Riverside Northwest
Nuevo Northwest Perris Northwest Riverside Northwest
Perris Northwest Riverside Northwest
Riverside Northwest
Romoland Northwest
Normolana Northwest
Temescal Valley Northwest
Woodcrest Northwest
Canyon Lake Southwest
French Valley Southwest
Lake Elsinore Southwest
Lakeland Village Southwest
Meadowbrook Southwest

NAME	Region
Menifee	Southwest
Murrieta	Southwest
Temecula	Southwest
Warm Springs	Southwest
Wildomar	Southwest
Aguanga	Mid
Anza	Mid
Banning	Mid
Beaumont	Mid
Cabazon	Mid
Calimesa	Mid
Cherry Valley	Mid
East Hemet	Mid
Green Acres	Mid
Hemet	Mid
Homeland	Mid
Idyllwild-Pine Cove	Mid
Lake Riverside	Mid
Mountain Center	Mid
San Jacinto	Mid
Valle Vista	Mid
Winchester	Mid
Bermuda Dunes	Coachella Valley
Cathedral City	Coachella Valley
Coachella	Coachella Valley

NAME	Region
Desert Edge	Coachella Valley
Desert Hot Springs	Coachella Valley
Desert Palms	Coachella Valley
Garnet	Coachella Valley
Indian Wells	Coachella Valley
Indio	Coachella Valley
Indio Hills	Coachella Valley
La Quinta	Coachella Valley
Mecca	Coachella Valley
North Shore	Coachella Valley
Oasis	Coachella Valley
Palm Desert	Coachella Valley
Palm Springs	Coachella Valley
Rancho Mirage	Coachella Valley
Sky Valley	Coachella Valley
Thermal	Coachella Valley
Thousand Palms	Coachella Valley
Vista Santa Rosa	Coachella Valley
Whitewater	Coachella Valley
Blythe	East
Desert Center	East
Mesa Verde	East
Ripley	East